


TRU-FRAME® A name you can build on.











ROLL AWAY® Vintage Series 2000

LIST PRICING 2-3/8" Canopy - Brite Bronze only

WIDTH — All measurements in inches

_								
		18"	24"	30"	36"	42"	48"	60"
	18"	\$212.50	\$220.00	\$233.00	\$254.00	\$267.00	\$276.00	\$340.50
	24"	\$231.50	\$242.50	\$254.00	\$269.50	\$277.00	\$288.50	\$358.00
	30"	\$239.00	\$252.00	\$267.00	\$277.00	\$290.00	\$305.00	\$378.50
	36"	\$245.50	\$260.50	\$276.00	\$288.50	\$305.00	\$317.50	\$398.50
	42"	\$252.00	\$271.00	\$284.50	\$303.50	\$312.00	\$334.00	\$416.50
	48"	\$260.50	\$277.00	\$295.00	\$311.00	\$330.00	\$346.50	\$435.50
	54"	\$269.50	\$287.00	\$306.00	\$321.50	\$342.50	\$361.50	\$454.00
	60"	\$276.00	\$295.00	\$312.00	\$335.00	\$35200	\$377.00	\$473.00
	66"	-	\$305.00	\$323.50	\$346.50	\$368.00	\$387.00	\$492.00
	72"	-	\$311.00	\$335.00	\$358.00	\$380.50	\$402.50	\$511.00
	78"	-	-	\$345.50	\$368.00	\$390.00	\$416.50	-
	84"	-	-	\$352.00	\$380.50	\$405.00	-	-

Minimum width = 14" (60" max height)

PART NUMBERS: Example - R21WBZ2424

(CLASS	DRAWBAR	FINISH	SCREEN TYPE	SIZE
	R	20 = Standard 21 = Reverse	B = Bronze W = White	BZ = Brite Bronze	Dimensions from price list

NOTE: Price is determined by using the next largest width and/or height

CUSTOM UNITS CANNOT BE CANCELLED OR RETURNED.

MEASUREMENTS: Give the exact size desired to the nearest 1/16"

Size will be determined by installation location Manufacturing tolerances are +0", -1/16"

FINISH: Bronze or White Paint

Custom colors available - contact factory

SCREEN: Brite Bronze wire 18 x 14 mesh - 0.009/0.011 thickness (33/36 GA).

No other screen options available on Series 2000 Roll-Away®.

SAMPLES: Bronze Paint - R20 BBZ 0000

White Paint - R20 WH 0000 Samples available \$174.00 List

Samples include finished Wood Frame (see 'Displays & Hand Samples' in front of Catalog)

PACKAGING: See <u>Packaging Chart</u> located in "Shipping Terms and Conditions" to calculate Packaging Fees for orders shipping

Tel: 800-677-5264 | Fax: 888-526-4329

Common Carrier.



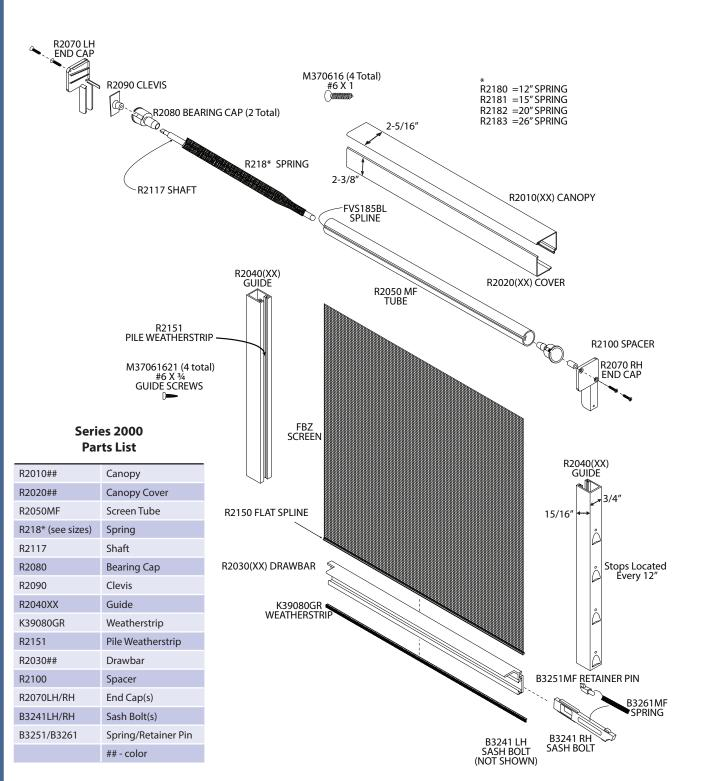




TRU-FRAME®

A name you can build on.

ROLL AWAY® Series 2000 Parts Detail



ROLL AWAY

WAY Visit us at www.rollaway.com for more information

Page 95

HEIGHT

R. Lang Company SECTION R





ROLL AWAY® Contemporary Series 4000

1-7/8" Canopy

WIDTH — All measurements in inches

_									
		18"	24"	30"	36"	42"	48"	60"	72"
	18"	\$160.00	\$169.50	\$178.00	\$185.00	\$195.00	\$204.00	\$284.50	\$303.50
	24"	\$167.00	\$175.00	\$183.00	\$193.00	\$203.00	\$208.00	\$292.50	\$315.00
	30"	\$173.00	\$181.00	\$192.00	\$202.00	\$206.50	\$218.50	\$302.00	\$327.00
	36"	\$178.00	\$186.00	\$197.00	\$205.00	\$217.00	\$222.00	\$308.00	\$338.00
	42"	\$183.00	\$193.00	\$204.00	\$212.50	\$221.00	\$228.00	\$318.50	\$346.00
	48"	\$192.00	\$202.00	\$208.00	\$218.50	\$227.00	\$240.00	\$329.50	\$353.00
	54"	\$196.00	\$205.00	\$217.00	\$222.00	\$236.50	\$246.00	\$341.00	\$364.00
	60"	\$203.00	\$212.50	\$221.00	\$228.00	\$241.00	\$251.50	\$348.50	\$376.00
	66"	\$206.50	\$218.50	\$227.00	\$237.50	\$248.50	\$257.50	\$360.00	\$385.50
	72"	\$217.00	\$221.00	\$234.00	\$246.00	\$256.50	\$266.50	\$370.00	\$396.00
	78"	-	\$227.00	\$241.00	\$251.50	\$262.50	\$272.50	\$377.00	-
	84"	-	\$231.50	\$246.00	\$257.50	\$268.50	\$280.50	-	-
_									

Minimum width = 14" (60" Max Height)

PART NUMBERS: Example - R41WH012424

CLASS	DRAWBAR	FINISH	SCREEN TYPE	SIZE
R	40 = Standard 41 = Reverse	■ = Bronze ■ = Black ■ = Desert Sand □ = White ■ = Champagne Beige	01 - 18x14x0.013 Rigid Charcoal Fiberglass	Dimensions from price list

NOTE: Price is determined by using the next largest width and/or height

CUSTOM UNITS CANNOT BE CANCELLED OR RETURNED.

MEASUREMENTS: Give the exact size desired to the nearest 1/16"

Size will be determined by installation location Manufacturing tolerances are +0", -1/16"

FINISH: Bronze, White, Black, Champagne Beige, Desert Sand

Custom colors are available – Call for quote.

SCREEN: 18 x 14 mesh 0.013 Rigid Charcoal Fiberglass

FEATURES: Low profile designed housing, spring tension adjuster, Mesh Lock™,

Magnetic guide locks, smooth gliding weather-stripped drawbar.

SAMPLES: White - R40WH0100

Bronze - R40BR0100

Samples available \$174.00 List

Samples include finished Wood Frame (see 'Displays & Hand Samples' in front of Catalog)

PACKAGING: See <u>Packaging Chart</u> located in "Shipping Terms and Conditions" to calculate Packaging Fees for orders shipping

Tel: 800-677-5264 | Fax: 888-526-4329

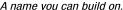
Common Carrier.

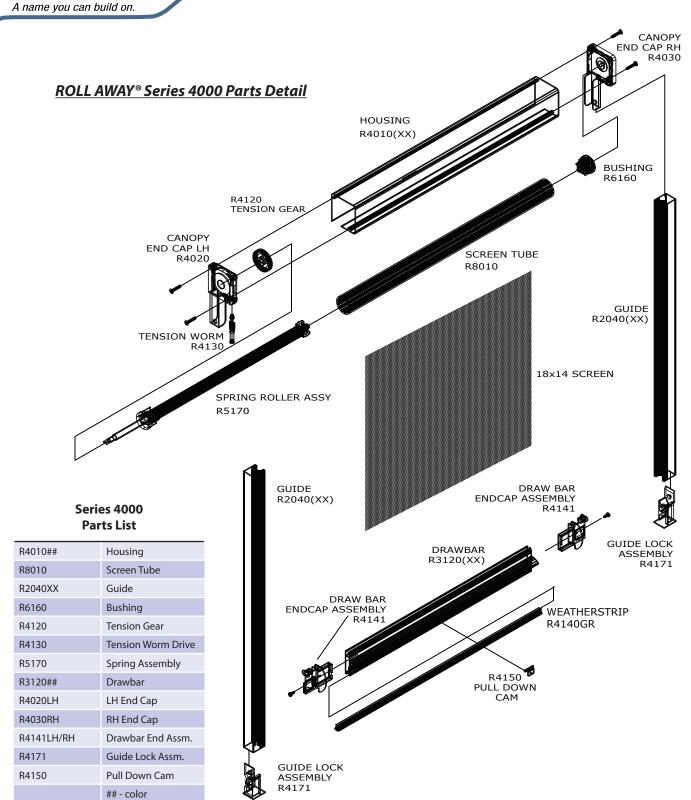


















ROLL AWAY® Series 6000 Inside Mount



ROLL AWAY®

Disappearing Screen Door

- 1-7/8" Rounded Housing
- 18 x 14 Stiff Charcoal Fiber
- Die Cast Auto-Latch™ handle set
- Best screen Solution for French Doors
- Custom colors available
- Installs inside the jamb

Assembled — Inside Mount

LIST PRICE

R6000##F36	Single Screen Door	Up to 36" x 82"	\$410.00
R6001##F36	Single Screen Door	Up to 36" x 96"	\$445.00
R6050##F72	French Door Set	Up to 72" x 82"	\$842.50
R6051##F72	French Door Set	Up to 72" x 96"	\$935.50

ORDERING:

The doors above are made to order and require opening measurements to the nearest 1/16". Single doors must be designated as "RH" (housing on right, rolls from right to left as viewed from the outside looking in) or "LH" for left to right. Specify French Door handing as OX or XO ("X" represents active door).

KD Kit — Inside Mount

R6000##K36	Single Screen Door	Up to 36" x 82"	\$379.00
R6001##K36	Single Screen Door	Up to 36" x 96"	\$413.50
R6050##K72	French Door Set	Up to 72" x 82"	\$766.00
R6051##K72	French Door Set	Up to 72" x 96"	\$859.50

Roll-Away® Series 6000 KD doors are furnished oversize and require fabrication for final assembly.

(R600WHSMPL	Single Door Sample with Frame	16" x 20"	\$213.50
	R605WHSMPL	French Door Sample with Frame	28.5" x 20"	\$299.00

FINISHES: White (___), Champagne Beige (____), Bronze (____), Black (____), Desert Sand (____)

SCREEN: Roll-Away® Doors are screened with 18 x 14 Stiff Charcoal Fiber.

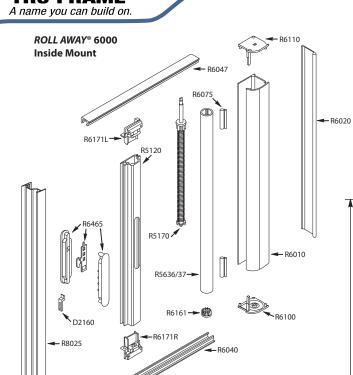
CUSTOM UNITS CANNOT BE CANCELLED OR RETURNED.

PACKAGING: See <u>Packaging Chart</u> located in "Shipping Terms and Conditions" to calculate Packaging Fees for Common Carrier orders.



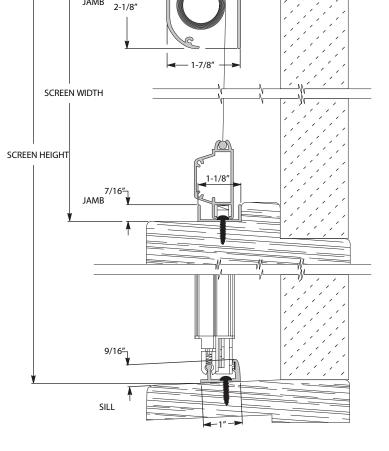






Series 6000 Inside Mount **Parts List**

R5120##	Drawbar
R5636MF	Tube with Screen 82"
R5637MF	Tube with Screen 96"
R5170	Spring Roller Assembly
R8025##	Closer
D2160	Stainless Steel Strike & Screw Assembly
R6465BL/WH	Handle Assembly with Strike
R6010##	Housing
R6020##	Hinge
R6040##	Sill Track
R6047##	Head Track
R6075BL/WH	PVC Cushion
R6110BL/WH	Housing End Cap - LH
R6100BL/WH	Housing End Cap - RH
R6161BL/WH	Bushing with Pin
R6171(BL/WH)L	Drawbar End Cap Assembly - LH
R6171(BL/WH)R	Drawbar End Cap Assembly - RH
	## - Door color



HEAD

13/16"

JAMB







ROLL AWAY® Series 6500 Surface Mount



ROLL AWAY®

Disappearing Screen Door

- 1-7/8" Rounded Housing
- 18 x 14 Stiff Charcoal Fiber
- Die Cast Auto-Latch™ handle set
- Best screen Solution for French Doors
- Custom colors available
- Installs on surface of door opening

Assembled — Surface Mount

LIST PRICE

	R6500##F36	Single Screen Door	Up to 36" x 82"	\$417.50
	R6501##F36	Single Screen Door	Up to 36" x 96"	\$452.50
	R6550##F72	French Door Set	Up to 72" x 82"	\$858.50
Ī	R6551##F72	French Door Set	Up to 72" x 96"	\$951.00

ORDERING:

The doors above are made to order and require opening measurements to the nearest 1/16". Single doors must be designated as "RH" (housing on right, rolls from right to left as viewed from the outside looking in) or "LH" for left to right. Specify French Door handing as OX or XO ("X" represents active door).

KD Kit — Surface Mount

R6500##K36	Single Screen Door	Up to 36" x 82"	\$388.00
R6501##K36	Single Screen Door	Up to 36" x 96"	\$422.00
R6550##K72	French Door Set	Up to 72" x 82"	\$782.50
R6551##K72	French Door Set	Up to 72" x 96"	\$874.50

Roll-Away® Series 6500 KD doors are furnished oversize and require fabrication for final assembly.

(R650WHSMPL	Single Door Sample with Frame	16" x 20"	\$213.00
l	R655WHSMPL	French Door Sample with Frame	28.5" x 20"	\$299.00
•				

FINISHES: White (), Champagne Beige (), Bronze (), Black (), Desert Sand ()

SCREEN: Roll-Away® Doors are screened with 18 x 14 Stiff Charcoal Fiber

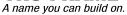
CUSTOM UNITS CANNOT BE CANCELLED OR RETURNED.

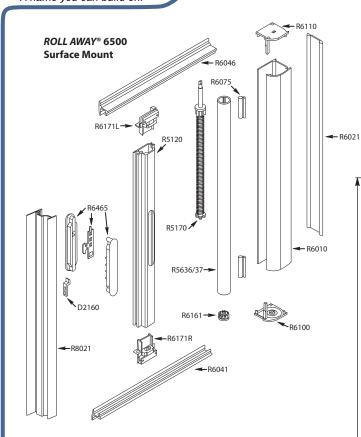
PACKAGING: See <u>Packaging Chart</u> located in "Shipping Terms and Conditions" to calculate Packaging Fees for Common Carrier orders.





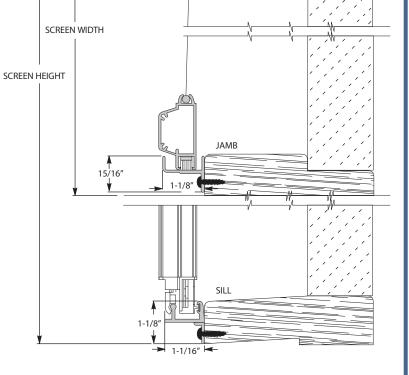






Series 6500 Surface Mount Parts List

R5120##	Drawbar
R5636MF	Tube with Screen 82"
R5637MF	Tube with Screen 96"
R5170	Spring Roller Assembly
R8021##	Facemount Closer
D2160	Stainless Steel Strike & Screw Assm.
R6465BL/WH	Handle Assembly with Strike
R6010##	Housing
R6021##	Surface Mount Hinge
R6041##	Sill Track
R6046##	Head Track
R6075BL/WH	PVC Cushion
R6110BL/WH	Housing End Cap - LH
R6100BL/WH	Housing End Cap - RH
R6161BL/WH	Bushing with Pan
R6171(BL/WH)L	Drawbar End Cap Assembly - LH
R6171(BL/WH)R	Drawbar End Cap Assembly - RH
	## - Door color



JAMB

2-5/8"







ROLL AWAY® Series 7000 Inside Mount



ROLL AWAY®

Disappearing Screen Door With MAGNALOCK™ SEAL & Easy-To-Grasp Handle

- 1-7/8" Rounded Housing
- 18 x 14 Stiff Charcoal Fiber
- Best screen Solution for French Doors
- Custom colors available
- Easy-To-Grasp Handle
- Magnalock™ Seal
- Installs inside the jamb

Assembled — Inside Mount

LIST PRICE

R7000##F36	Single Screen Door	Up to 36" x 82"	\$404.50
R7001##F36	Single Screen Door	Up to 36" x 96"	\$439.00
R7050##F72	French Door Set	Up to 72" x 82"	\$831.00
R7051##F72	French Door Set	Up to 72" x 96"	\$922.00

ORDERING:

The doors above are made to order and require opening measurements to the nearest 1/16". Door handing not required on Series 7000 doors.

KD Kit — Inside Mount

R7000##K36	Single Screen Door	Up to 36" x 82"	\$373.50
R7001##K36	Single Screen Door	Up to 36" x 96"	\$407.50
R7050##K72	French Door Set	Up to 72" x 82"	\$755.50
R7051##K72	French Door Set	Up to 72" x 96"	\$847.50

Roll-Away® Series 7000 KD doors are furnished oversize and require fabrication for final assembly.

R700WHSMPL	Single Door Sample with Frame	16" x 20"	\$213.50
R705WHSMPL	French Door Sample with Frame	28.5" x 20"	\$299.00

FINISHES:

White (), Champagne Beige (), Bronze (), Black (), Desert Sand ()

SCREEN: Roll-Away® Doors are screened with 18 x 14 Stiff Charcoal Fiber.

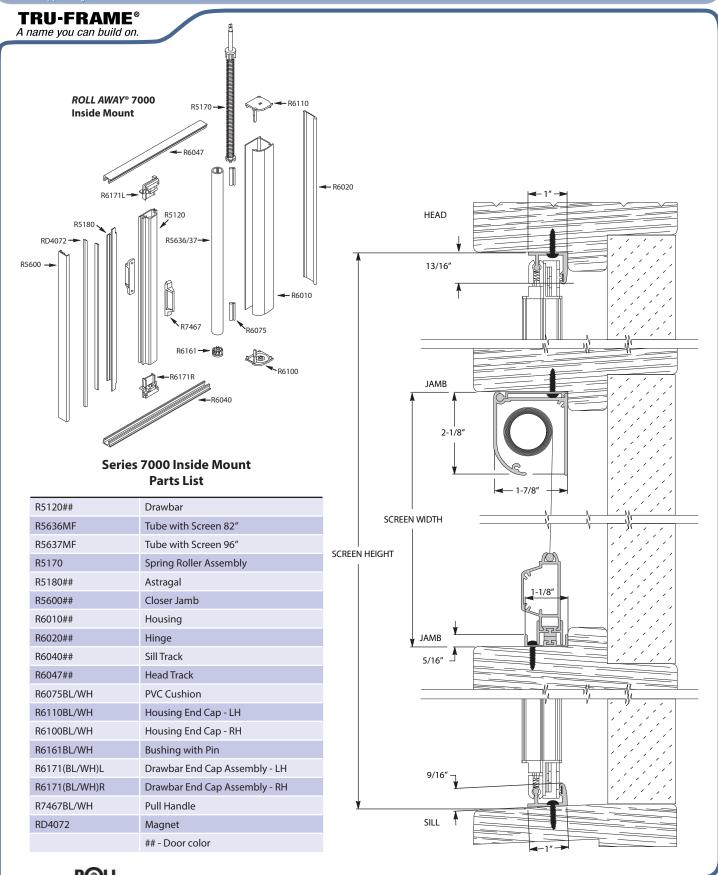
CUSTOM UNITS CANNOT BE CANCELLED OR RETURNED.

PACKAGING: See Packaging Chart located in "Shipping Terms and Conditions" to calculate Packaging Fees for Common Carrier orders.



Page 103



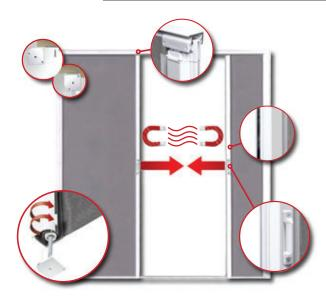


Tel: 800-677-5264 | Fax: 888-526-4329





ROLL AWAY® Series 7500 Surface Mount



ROLL AWAY®

Disappearing Screen Door With MAGNALOCK™ SEAL & Easy-To-Grasp Handle

- 1-7/8" Rounded Housing
- 18 x 14 Stiff Charcoal Fiber
- Best screen Solution for French Doors
- Custom colors available
- Easy-To-Grasp Handle
- Magnalock™ Seal
- · Installs on surface of door opening

Assembled — Surface Mount

LIST PRICE

R750	00##F36	Single Screen Door	Up to 36" x 82"	\$412.00
R750	01##F36	Single Screen Door	Up to 36" x 96"	\$446.50
R755	50##F72	French Door Set	Up to 72" x 82"	\$846.50
R755	51##F72	French Door Set	Up to 72" x 96"	\$938.00

ORDERING:

SCREEN:

The doors above are made to order and require opening measurements to the nearest 1/16". Door handing not required on Series 7500 doors.

KD Kit — Surface Mount

	R7500##K36	Single Screen Door	Up to 36"x 82"	\$382.50
	R7501##K36	Single Screen Door	Up to 36"x 96"	\$416.00
	R7550##K72	French Door Set	Up to 72" x 82"	\$772.00
$ \left[\right] $	R7551##K72	French Door Set	Up to 72" x 96"	\$862.50

Roll-Away® Series 7500 KD doors are furnished oversize and require fabrication for final assembly.

(R750WHSMPL	Single Door Sample with Frame	16"x 20"	\$213.50
l	R755WHSMPL	French Door Sample with Frame	28.5" x 20"	\$299.00

FINISHES: White (), Champagne Beige (), Bronze (), Black (), Desert Sand ()

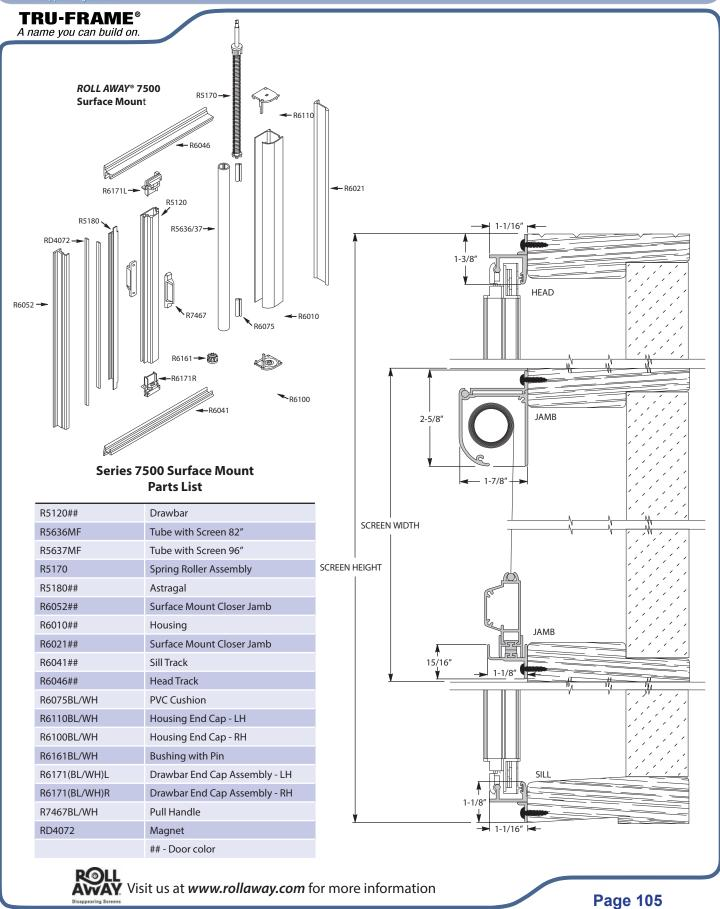
Roll-Away® Doors are screened with 18 x 14 Stiff Charcoal Fiber.

CUSTOM UNITS CANNOT BE CANCELLED OR RETURNED.

PACKAGING: See <u>Packaging Chart</u> located in "Shipping Terms and Conditions" to calculate Packaging Fees for Common Carrier orders.

ROLL AWAY





ORDER / QUOTE FORM



ROLL	. AWAY®	2000 Series					A flame you can build on.
Fax Number: 888-526-4329							ORDER QUOTE (Check One)
DATE:							
DEALER:							2-3/8" Canopy 18x14x.009 Brite Bronze Wire
JOB NAME/PO#:							Dual Locking Devices Built Into Drawbar Constructed of 6063-T-5 Aluminum Alloy
ACCOU	NT NO.:						
SOLD T	О:					SHIP TO:	
ORDER	ED BY:						
						FAX NO.:	
	QTY	PART NO.	DRAWBAR	FINISH	WIDTH	HEIGHT	NOTES
1							
2							
3						-	
5	\vdash		+			 	
6						+	
7						 	
8							
9							
10							
11							
12							
13							
14							
15							

Example - R21WBZ2424

CLASS	DRAWBAR	FINISH	SCREEN TYPE	SIZE	
R	20 = Standard	BR = Bronze	$BZ = 18 \times 14 \times .009$	Dimensions from	
	21 = Reverse	WH = White	Brite Bronze	price list.	

MEASURE TO NEAREST 1/16" FOR OPENING WIDTH AND HEIGHT.

3"CUT-OUTS — MEASURE HEIGHT FROM SILL TO CENTER LINE OF CUT-OUT TO CLEAR CASEMENT FASTENER AND STRIKE PLATE. SPECIFY LEFT OR RIGHT, AS FACING FROM THE INSIDE OUT.



ORDER / QUOTE FORM

R. Lang Company **SECTION R**

A name you can build on. ORDER OUOTE (Check One) ROLL AWAY® 4000 Series Fax Number: 888-526-4329 1-7/8" Canopy DATE: 18x14x.013 Rigid Charcoal Fiberglass DEALER: Low Profile Designed Housing Spring Tension Adjuster JOB NAME/PO#: Mesh Lock™ Magnetic Guide Locks Smooth Gliding Weather-Stripped Drawbar ACCOUNT NO.: SOLD TO: **SHIP TO:** ORDERED BY: SHIP VIA:____ PHONE NO.: _____ FAX NO.: _____ ACTUAL ACTUAL QTY CLASS DRAWBAR **FINISH SCREEN WIDTH HEIGHT NOTES** 1 2 3 4 5 6 7 8 9 10

CLASS	DRAWBAR	FINISH	SCREEN TYPE	SIZE
R	40 = Standard 41 = Reverse	BR = Bronze WH = White BL = Black CB = Cham. Beige	01 = 18 x 14 Rigid Charcoal Fiberglass	Dimensions fror price list.

Sample Part Number

24

36

Screen Option: 20 x 20 BetterVue™ Screening. Measure to nearest 1/16" for Opening Width & Height.

40



Visit us at www.rollaway.com for more information

WH

ORDER / QUOTE FORM



TRU-FRAME®
A name you can build on.

<i>ROLL AWAY</i> ® 6000/6500 Series Fax Number: 888-526-4329								A name	you can build o	
DATE:					0	RDER QU	OTE (Check	(One)		
									1-7/8" Rou	unded Housing
OB NAI	ME/PO#:							1	18x14x.013 Rigid Special Wire Op	
								0	Die Cas	t Latch System
								O	ptional Inside or Smooth Gliding	
CCOUNT	NO.:								Custom C	olors Available
OLD TO:	:						SHIP TO:			
RDERE	D BY:						SHIP VIA:			
HONE N	0.:						FAX NO.:			
	QTY	I/O MOL	JNT	STYLE/SIZE	FIN	ISH	TYPE	WIDTH	HEIGHT	HANDING
1										<u> </u>
3										1
4										
5										
6										
7										
8										<u> </u>
9										<u> </u>
10										
CLASS	I/O MOUNT			<u>E/SIZE</u>	22	FINISH		TYPE	HANDING	-64
R R	60 = Inside 65 = Surfac			Singles up to 36x8 Singles up to 36x8			White Champ. Beige	F = Assembled K = KD Kit	LH = Housing on L RH = Housing on R	
n	05 – Suriac	e Mount		French Drs up to 5			Bronze	K – KD KIL	OX = French Set Ri	3
*Surface	e mount meas	ured		French Drs up to 7		BL = E			XO = French Set M	
	tside fin to fin						Desert Sand		**Handing viewe	
R6000WI		door, inside		up to 36" x 82", wl ount, size 72" x 96",				doors are cut to size	•	
or inside	e mount, provi	ide opening	sizes pe	er details on page	42. Surfa	ce moun	t units require ar	n Outside Fin-to-Fin	measurement.	
Vhen pl	acing order , pl	lease specify	if Roll-A	way® Screen Door	will moun	t on inter	rior of main door,	and the		

Visit us at www.rollaway.com for more information

Tel: 800-677-5264 | Fax: 888-526-4329



handing (as viewed from the exterior).

SECTION R



ORDER / QUOTE FORM

R. Lang Company SECTION R

TRU-FRAME®

A name	you can build	d on.				ORDER QUOTE (Check One)				
		00/7500					ORDER L	QUOTE (Check One)	
Fax Nu	ımber: 88	88-526-43	329					4 7 (0 // D		
DATE:								1-//8" หอเ 18x14x.013 Rigid	unded Housing Charcoal Fiber	
DEALER	:							Special Wire Op ptional Inside or	tions Available	
JOB NA	ME/PO#: _							Custom C	olors Available -Grasp Handle	
									agnalock™ Seal	
SOLD TO:						SHIP TO:				
ORDERED	BY:					SHIP VIA:				
PHONE N	0.:					FAX NO.:				
	QTY	I/O MOUN	T STYLE/SIZE	FIN	ISH	TYPE	WIDTH	HEIGHT	HANDING	
1										
3										
4										
5										
6										
7										
8										
9										
10										
CLASS	SS I/O MOUNT STYLE/SIZE				FINISH TYPE			HANDING		
R	70 = Inside		00 = Singles up to 36x8		WH = W	/hite	F = Assembled	LH = Housing on Le	eft	
R 75 = Surface Mount* 01 = Singles up to 36x96					CB = Ch	namp. Beige	K = KD Kit	RH = Housing on R		
50 = French Drs up to 72x82					BR = Br	onze		OX = French Set Rig	ght Door Active	
*Surface mount measured 51 = French Drs up to 72x96					BL = Bla	ack		XO = French Set Le	ft Door Active	
from outside fin to fin.					DS = Desert Sand			**Handing viewed from outside looking in.		
R7000WH	-	door, inside mo	ount, up to 36" x 82", wl ce mount, size 72" x 96",					e & shipped KD)		

For inside mount, provide opening sizes per details on pages 46. Surface mount units require an Outside Fin-to-Fin measurement.

Tel: 800-677-5264 | Fax: 888-526-4329

When placing order, please specify if Roll-Away® Screen Door will mount on interior of main door, and the handing (as viewed from the exterior).





A name you can build on.

SECTION R

Visit us at www.rollaway.com for more information AWAY

